

SSCE12V11D3

1-line Uni-directional Micro Packaged TVS Diodes for ESD Protection

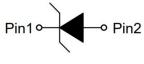
• Description

The SSCE12V11D3 Series is designed to protect voltage sensitive components from ESD. Excellent clamping capability, low leakage, and fast response time provide best in class protection on designs that are exposed to ESD. Because of its small size, it is suited for use in cellular phones, MP3 players, digital cameras and many other portable applications where board space comes at a premium.

This series has been specifically designed to protect sensitive components which are connected to data and transmission lines from overvoltage caused by ESD(electrostatic discharge), and EFT (electrical fast transients).

PIN configuration





Circuit diagram



Marking(Top View)

• Applications

- ♦ USB 2.0 Power & Data Line Protection
- ♦ DVI & HDMI Port Protection
- ♦ Serial ATA Port Protection
- ♦ Mobile Handsets
- ♦ Digital Cameras and camcorders
- ♦ PDA & MP3 Players
- ♦ Digital TV and Set-top Boxes

• Mechanical data

- ♦ Lead finish:100% matte Sn(Tin)
- ♦ Mounting position: Any
- ♦ Qualified max reflow temperature:260°C
- ♦ Device meets MSL 1 requirements
- ♦ Pure tin plating: $7 \sim 17$ um
- ♦ Pin flatness:≤3mil

• Feature

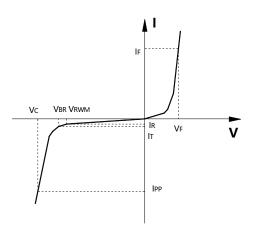
- \Rightarrow 180W peak pulse power (t_P = 8/20us)
- ♦ SOD-523 Package
- ♦ Working voltage: 12V
- ♦ Low clamping voltage
- ♦ Low capacitance
- ♦ Low leakage current
- \diamond Response Time is<1 ns
- ♦ RoHS compliant
- \Rightarrow IEC61000-4-2(ESD) \pm 30kV(air), \pm 25kV(contact)
- ♦ IEC61000-4-5(Surge)6A(8/20us)



SSCE12V11D3

• Electronic Parameter

Symbol	Parameter	
V _{RWM}	Peak Reverse Working Voltage	
IR	Reverse Leakage Current @ V _{RWM}	
V _{BR}	V _{BR} Breakdown Voltage @ I _T	
IT	T _T Test Current	
I _{PP}	PP Maximum Reverse Peak Pulse Current	
Vc	Clamping Voltage @ IPP	
Р _{РР}	Peak Pulse Power	
CJ	C _J Junction Capacitance	



• Absolute maximum rating @TA=25°C

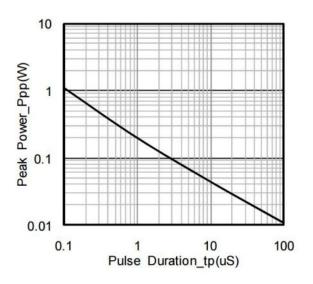
Parameter	Symbol	Value	Unit	
Peak Pulse Power (8/20us)	P _{PP}	180	W	
Peak Pulse Current (8/20us)	І _{РР}	6	A	
ESD Rating per IEC61000-4-2: Contact		25	123.7	
Air	V _{ESD}	30	KV	
Storage Temperature	T _{STG}	-55/+150	°C	
Operating Temperature	TJ	-55/+125	°C	

• Electrical Characteristics @TA=25°C

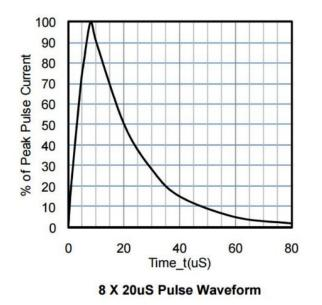
Parameter	Symbol	Conditions	Min.	Тур.	Max.	Unit
Peak Reverse Working Voltage	V _{RWM}				12	V
Breakdown Voltage	V _{BR}	$I_T = 1 mA$	13.3			V
Reverse Leakage Current	IR	$V_{RWM} = 12V$			1	μΑ
Clamping Voltage	Vc	$I_{PP} = 1A, t_P = 8/20us$		23		V
Clamping Voltage	Vc	$I_{PP}=6A, t_P = 8/20us$			30	V
Junction Capacitance	CJ	$V_R=0V, f=1MHz$		30		pF

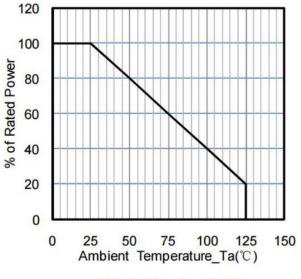


• Typical Performance Characteristics



Peak Pulse Power vs. Pulse Time





SSCE12V11D3

Power Derating Curve



SSCE12V11D3

Package Information

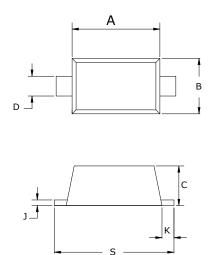
Ordering Information

Device	Package	Qty per Reel	Reel Size
SSCE12V11D3	SOD-523	3000	7 Inch

Mechanical Data

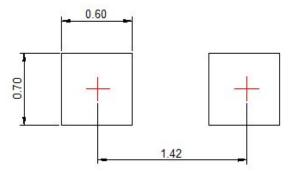
Case:SOD-523

Case Material: Molded Plastic. UL Flammability



DIM	Millimeters		
DIW	Min	Max	
А	1.10	1.30	
В	0.75	0.85	
с	0.51	0.70	
D	0.25	0.35	
L	0.08	0.15	
к	0.15	0.25	
S	1.50	1.70	

Recommended Pad outline





• History Version

V2.0	Product datasheet	2020-07-15
V2.1	1.Add Marking	2022-05-13
	2.Update Typical Performance Characteristics	
	3.Update Electrical Characteristics	

DISCLAIMER

AFSEMI RESERVES THE RIGHT TO MAKE CHANGES WITHOUT FURTHER NOTICE TO ANY PRODUCTS HEREIN TO IMPROVE RELIABILITY, FUNCTION OR DESIGN. AFSEMI DOES NOT ASSUME ANY LIABILITY ARISING OUT OF THE APPLICATION OR USE OF ANY PRODUCT OR CIRCUIT DESCRIBED HEREIN; NEITHER DOES IT CONVEY ANY LICIENCE UNDER ITS PATENT RIGHTS, NOR THE RIGHTS OF OTHERS.

THE GRAPHS PROVIDED IN THIS DOCUMENT ARE STATISTICAL SUMMARIES BASED ON A LIMITED NUMBER OF SAMPLES AND ARE PROVIDED FOR INFORMATIONAL PURPOSE ONLY. THE PERFORMANCE CHARACTERISTICS LISTED IN THEM ARE NOT TESTED OR GUARANTEED. IN SOME GRAPHS, THE DATA PRESENTED MAY BE OUTSIDE THE SPECIFIED OPERATING RANGE (E.G,. OUTSIDE SPECIFIED POWER SUPPLY RANGE) AND THEREFORE OUTSIDE THE WARRANTED RANGE.